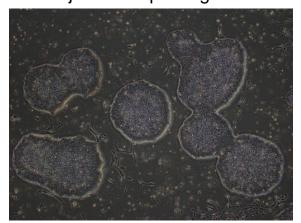
【CiRA-j-1597】 Morphology of iPSC colonies

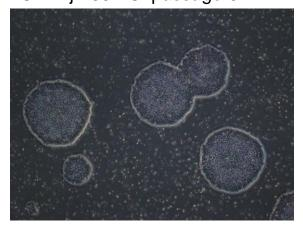
CiRA-j-1597-A: passage-3



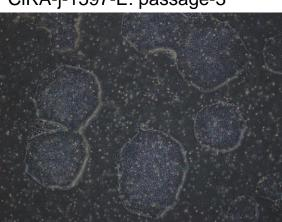
CiRA-j-1597-C: passage-3



CiRA-j-1597-D: passage-3



CiRA-j-1597-E: passage-3



No photo

CiRA-j-1597-F: passage-3

No photo

(All images were captured at 4x magnification)



This project was supported by AMED, Japan Agency for Medical Research as a research program of "Fundamental research of promote establishment of disease-specific iPS cells".